Minimum flows in community water supply and water race rivers

RWC Workshop 4 September 2017





Minimum flows in community water supply and water race rivers

- Waingawa, Waiohine, Tauherenikau [Mangatarere]
- Suggested minimum is at current minimum (consented and pNRP) at which water takes must cease (other than community water supply and water races)
- But in reality takes are restricted according to several flow thresholds



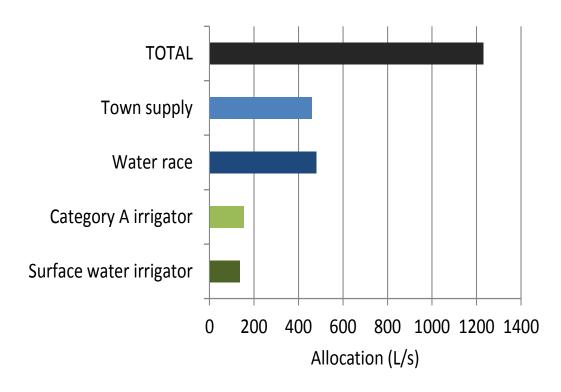


- Flow that represents committee habitat objective is 1,300 L/s
- In the pNRP there are three flow thresholds:
 - 1,900 L/s
 - 1,700 L/s
 - 1,100 L/s





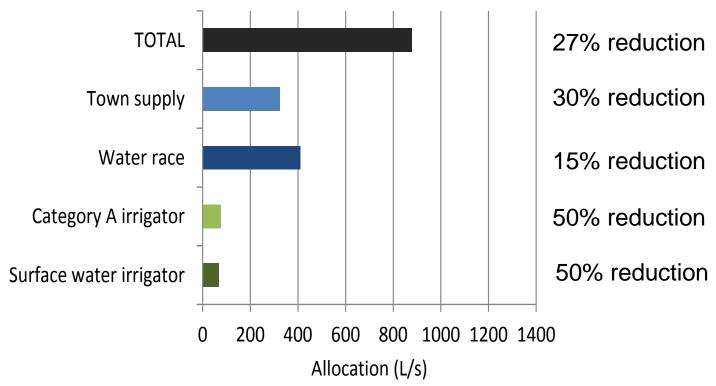
- At flows above 1,900 L/s
- Available allocation is 1,200 L/s







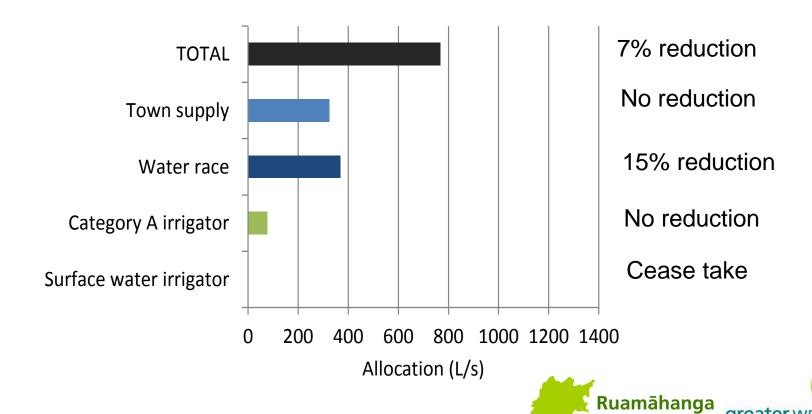
- At flows between 1,900 and 1,700 L/s
- Available allocation is 880 L/s







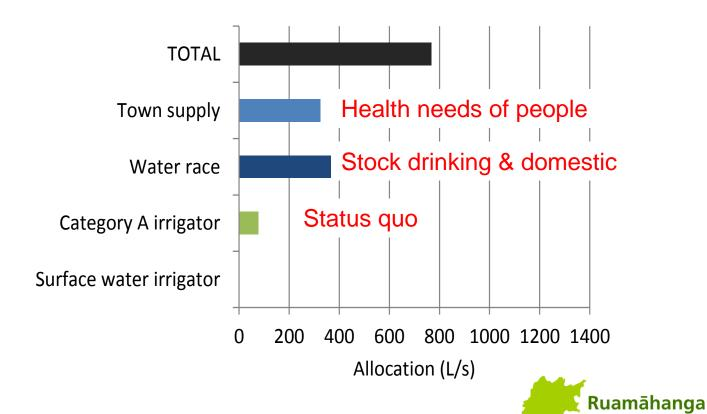
- At flows below 1,700 but above 1,100 L/s
- Available allocation is 770 L/s



Whaitua Committee

Pane Matua Tajao

- At flows below 1,100
- Available allocation is 770 L/s no reductions





Whaitua Committee